





OpenLDAP Project

- Open source code project
- Founded 1998
- Three core team members
- A dozen or so contributors
- Feature releases every 12-18 months
- Maintenance releases as needed



A Word About Symas

- Founded 1999
- Founders from Enterprise Software world
 - platinum Technology (Locus Computing)
 - IBM
- Howard joined OpenLDAP in 1999
 - One of the Core Team members
 - Appointed Chief Architect January 2007
- No debt, no VC investments: self-funded





Intro

- Howard Chu
 - Founder and CTO Symas Corp.
 - Developing Free/Open Source software since 1980s
 - GNU compiler toolchain, e.g. "gmake -j", etc.
 - Many other projects...
 - Worked for NASA/JPL, wrote software for Space Shuttle, etc.



Topics

- (1) Background
- (2) Features
- (3) Design Approach
- (4) Internals
- (5) Special Features
- (6) Results









(1) Background

- API inspired by Berkeley DB (BDB)
 - OpenLDAP has used BDB extensively since 1999
 - Deep experience with pros and cons of BDB design and implementation
 - Omits BDB features that were found to be of no benefit
 - · e.g. extensible hashing
 - Avoids BDB characteristics that were problematic
 - e.g. cache tuning, complex locking, transaction logs, recovery





(2) Features

LMDB At A Glance

- Key/Value store using B+trees
- Fully transactional, ACID compliant
- MVCC, readers never block
- Uses memory-mapped files, needs no tuning
- Crash-proof, no recovery needed after restart
- Highly optimized, extremely compact
 - under 40KB object code, fits in CPU L1 I\$
- Runs on most modern OSs
 - Linux, Android, *BSD, MacOSX, iOS, Solaris, Windows, etc...





- Concurrency Support
 - Both multi-process and multi-thread
 - Single Writer + N readers
 - Writers don't block readers
 - Readers don't block writers
 - Reads scale perfectly linearly with available CPUs
 - No deadlocks
 - Full isolation with MVCC Serializable
 - Nested transactions
 - Batched writes





- Uses Copy-on-Write
 - Live data is never overwritten
 - DB structure cannot be corrupted by incomplete operations (system crashes)
 - No write-ahead logs needed
 - No transaction log cleanup/maintenance
 - No recovery needed after crashes





- Uses Single-Level Store
 - Reads are satisfied directly from the memory map
 - No malloc or memcpy overhead
 - Writes can be performed directly to the memory map
 - · No write buffers, no buffer tuning
 - Relies on the OS/filesystem cache
 - No wasted memory in app-level caching
 - Can store live pointer-based objects directly
 - using a fixed address map
 - minimal marshalling, no unmarshalling required





LMDB config is simple, e.g. slapd

database mdb
directory /var/lib/ldap/data/mdb
maxsize 4294967296

BDB config is complex

```
database hdb
directory /var/lib/ldap/data/hdb
cachesize 50000
idlcachesize 50000
dbconfig set_cachesize 4 0 1
dbconfig set_lg_regionmax 262144
dbconfig set_lg_bsize 2097152
dbconfig set_lg_dir /mnt/logs/hdb
dbconfig set_lk_max_locks 3000
dbconfig set_lk_max_objects 1500
dbconfig set lk max lockers 1500
```





(3) Design Approach

- Motivation problems dealing with BDB
- Obvious Solutions
- Approach

NUD





Motivation

- BDB slapd backend always required careful, complex tuning
 - Data comes through 3 separate layers of caches
 - Each layer has different size and speed traits
 - Balancing the 3 layers against each other can be a difficult juggling act
 - Performance without the backend caches is unacceptably slow - over an order of magnitude





Motivation

- Backend caching significantly increased the overall complexity of the backend code
 - Two levels of locking required, since BDB database locks are too slow
 - Deadlocks occurring routinely in normal operation, requiring additional backoff/retry logic





Motivation

- The caches were not always beneficial, and were sometimes detrimental
 - Data could exist in 3 places at once filesystem, DB, and backend cache - wasting memory
 - Searches with result sets that exceeded the configured cache size would reduce the cache effectiveness to zero
 - malloc/free churn from adding and removing entries in the cache could trigger pathological heap fragmentation in libc malloc





Obvious Solutions

- Cache management is a hassle, so don't do any caching
 - The filesystem already caches data; there's no reason to duplicate the effort
- Lock management is a hassle, so don't do any locking
 - Use Multi-Version Concurrency Control (MVCC)
 - MVCC makes it possible to perform reads with no locking





Obvious Solutions

- BDB supports MVCC, but still requires complex caching and locking
- To get the desired results, we need to abandon BDB
- Surveying the landscape revealed no other DB libraries with the desired characteristics
- Thus LMDB was created in 2011
 - "Lightning Memory-Mapped Database"
 - BDB is now deprecated in OpenLDAP





- Based on the "Single-Level Store" concept
 - Not new, first implemented in Multics in 1964
 - Access a database by mapping the entire DB into memory
 - Data fetches are satisfied by direct reference to the memory map; there is no intermediate page or buffer cache





Single-Level Store

- Only viable if process address spaces are larger than the expected data volumes
 - For 32 bit processors, the practical limit on data size is under 2GB
 - For common 64 bit processors which only implement 48 bit address spaces, the limit is 47 bits or 128 terabytes
 - The upper bound at 63 bits is 8 exabytes





- Uses a read-only memory map
 - Protects the DB structure from corruption due to stray writes in memory
 - Any attempts to write to the map will cause a SEGV, allowing immediate identification of software bugs
- Can optionally use a read-write mmap
 - Slight performance gain for fully in-memory data sets
 - Should only be used on fully-debugged application code





- Keith Bostic (BerkeleyDB author, personal email, 2008)
 - "The most significant problem with building an mmap'd back-end is implementing write-ahead-logging (WAL). (You probably know this, but just in case: the way databases usually guarantee consistency is by ensuring that log records describing each change are written to disk before their transaction commits, and before the database page that was changed. In other words, log record X must hit disk before the database page containing the change described by log record X.)
 - In Berkeley DB WAL is done by maintaining a relationship between the database pages and the log records. If a database page is being written to disk, there's a look-aside into the logging system to make sure the right log records have already been written. In a memory-mapped system, you would do this by locking modified pages into memory (mlock), and flushing them at specific times (msync), otherwise the VM might just push a database page with modifications to disk before its log record is written, and if you crash at that point it's all over but the screaming."





- Implement MVCC using copy-on-write
 - In-use data is never overwritten, modifications are performed by copying the data and modifying the copy
 - Since updates never alter existing data, the DB structure can never be corrupted by incomplete modifications
 - Write-ahead transaction logs are unnecessary
 - Readers always see a consistent snapshot of the DB, they are fully isolated from writers
 - Read accesses require no locks





MVCC Details

- "Full" MVCC can be extremely resource intensive
 - DBs typically store complete histories reaching far back into time
 - The volume of data grows extremely fast, and grows without bound unless explicit pruning is done
 - Pruning the data using garbage collection or compaction requires more CPU and I/O resources than the normal update workload
 - Either the server must be heavily over-provisioned, or updates must be stopped while pruning is done
 - Pruning requires tracking of in-use status, which typically involves reference counters, which require locking





- LMDB nominally maintains only two versions of the DB
 - Rolling back to a historical version is not interesting for OpenLDAP
 - Older versions can be held open longer by reader transactions
- LMDB maintains a free list tracking the IDs of unused pages
 - Old pages are reused as soon as possible, so data volumes don't grow without bound
- LMDB tracks in-use status without locks

symas Implementation Highlights

- LMDB library started from the append-only btree code written by Martin Hedenfalk for his Idapd, which is bundled in OpenBSD
 - Stripped out all the parts we didn't need (page cache management)
 - Borrowed a couple pieces from slapd for expedience
 - Changed from append-only to page-reclaiming
 - Restructured to allow adding ideas from BDB that we still wanted

symas Implementation Highlights

- Resulting library was under 32KB of object code
 - Compared to the original btree.c at 39KB
 - Compared to BDB at 1.5MB
- API is loosely modeled after the BDB API to ease migration of back-bdb code

symas Implementation Highlights

Footprint

size db_bench*						
text	data	bss	dec	hex	filename	Lines of Code
285306	1516	352	287174	461c6	db_bench	39758
384206	9304	3488	396998	60ec6	db_bench_basho	26577
1688853	2416	312	1691581	19cfbd	db_bench_bdb	1746106
315491	1596	360	317447	4d807	db_bench_hyper	21498
121412	1644	320	123376	1e1f0	db_bench_mdb	7955
1014534	2912	6688	1024134	fa086	db_bench_rocksdb	81169
992334	3720	30352	1026406	fa966	db_bench_tokudb	227698
853216	2100	1920	857236	d1494	db_bench_wiredtiger	91410





(4) Internals

- Btree Operation
 - Write-Ahead Logging
 - Append-Only
 - Copy-on-Write, LMDB-style
- Free Space Management
 - Avoiding Compaction/Garbage Collection
- Transaction Handling
 - Avoiding Locking





Basic Elements

Database Page

Pgno Misc... Meta Page

Pgno Misc... Root Data Page

Pgno Misc... offset

key, data

MDB





Write-Ahead Logger

Meta Page

Pgno: 0

Misc...

Root: EMPTY

Write-Ahead Log







Write-Ahead Logger

Meta Page

Pgno: 0

Misc...

Root: EMPTY

Write-Ahead Log

Add 1,foo to page 1







Write-Ahead Logger

Meta Page

Pgno: 0 Misc...

Root: 1

Data Page

Pgno: 1 Misc...

offset: 4000

1,foo

Write-Ahead Log

Add 1,foo to page 1







Write-Ahead Logger

Meta Page

Pgno: 0 Misc... Root : 1

Data Page

Pgno: 1 Misc... offset: 4000

1,foo

Write-Ahead Log

Add 1,foo to page 1
Commit







Write-Ahead Logger

Meta Page

Pgno: 0 Misc... Root : 1

Data Page

Pgno: 1 Misc... offset: 4000

1,foo

Write-Ahead Log

Add 1,foo to page 1 Commit Add 2,bar to page 1







Write-Ahead Logger

Meta Page

Pgno: 0 Misc... Root : 1

Data Page

Pgno: 1 Misc...

offset: 4000 offset: 3000

2,bar 1,foo

Write-Ahead Log

Add 1,foo to page 1 Commit Add 2,bar to page 1







Write-Ahead Logger

Meta Page

Pgno: 0 Misc... Root : 1

Data Page

Pgno: 1 Misc... offset: 4000 offset: 3000

2,bar 1,foo

Write-Ahead Log

Add 1,foo to page 1 Commit Add 2,bar to page 1 Commit







Write-Ahead Logger

Meta Page

Pgno: 0 Misc... Root : 1

Meta Page

Pgno: 0 Misc... Root : 1

Data Page

Pgno: 1 Misc... offset: 4000 offset: 3000 2,bar 1,foo

Data Page

Pgno: 1 Misc... offset: 4000 offset: 3000 2,bar 1,foo

Write-Ahead Log

Add 1,foo to page 1
Commit
Add 2,bar to page 1
Commit
Checkpoint



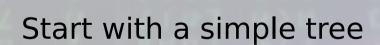


How Append-Only/Copy-On-Write Works

- Updates are always performed bottom up
- Every branch node from the leaf to the root must be copied/modified for any leaf update
- Any node not on the path from the leaf to the root is unaltered
- The root node is always written last











Append-Only

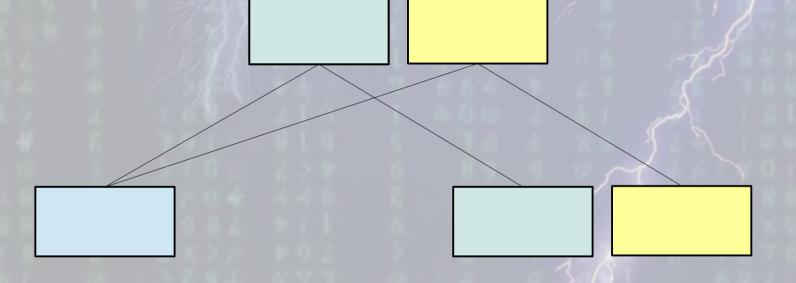


Update a leaf node by copying it and updating the copy





Append-Only




Copy the root node, and point it at the new leaf

<u>MDB</u>





Append-Only



The old root and old leaf remain as a previous version of the tree

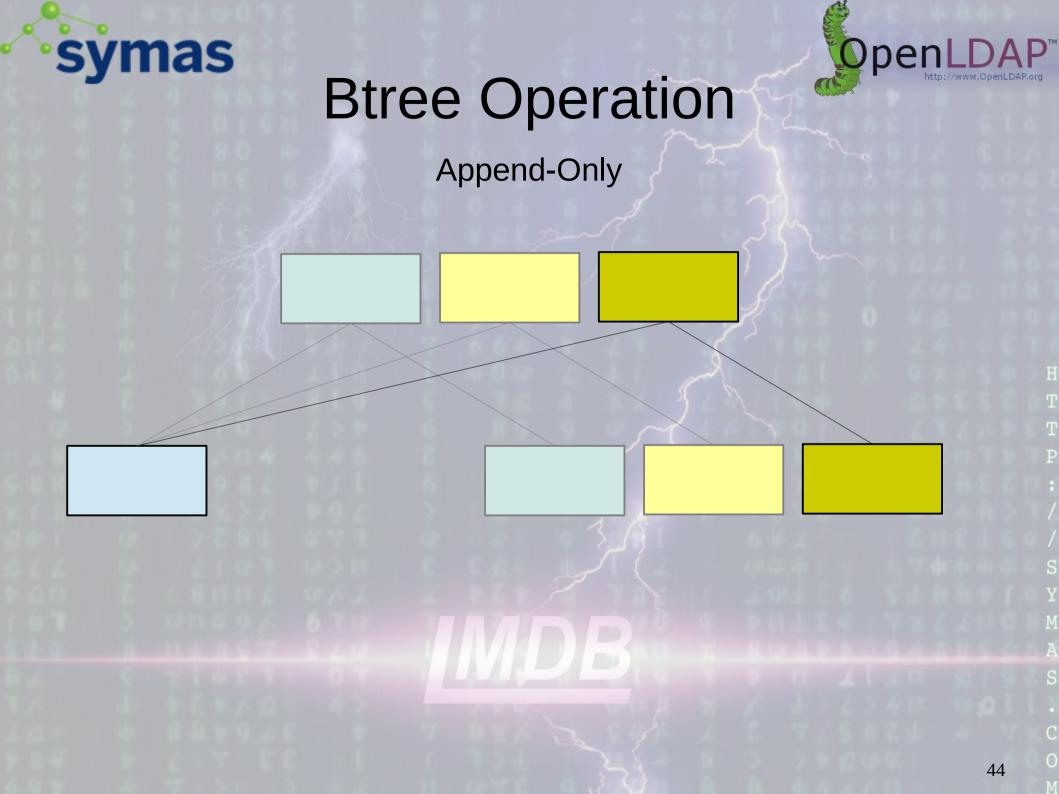
IMDB

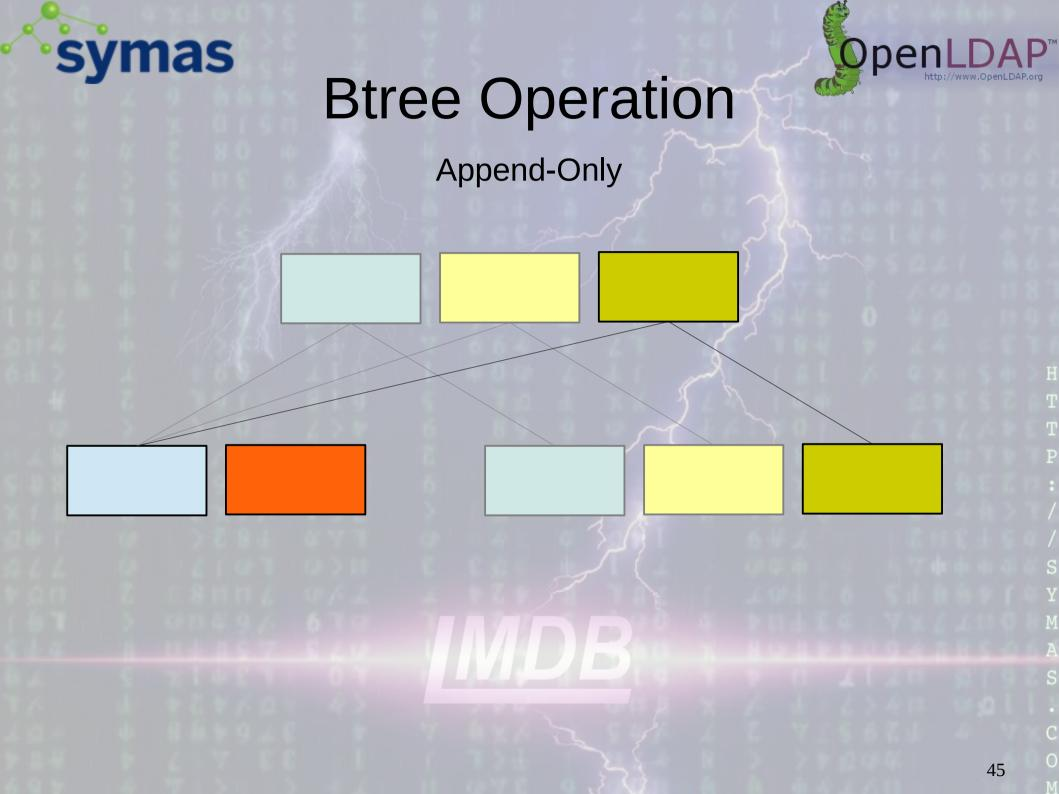


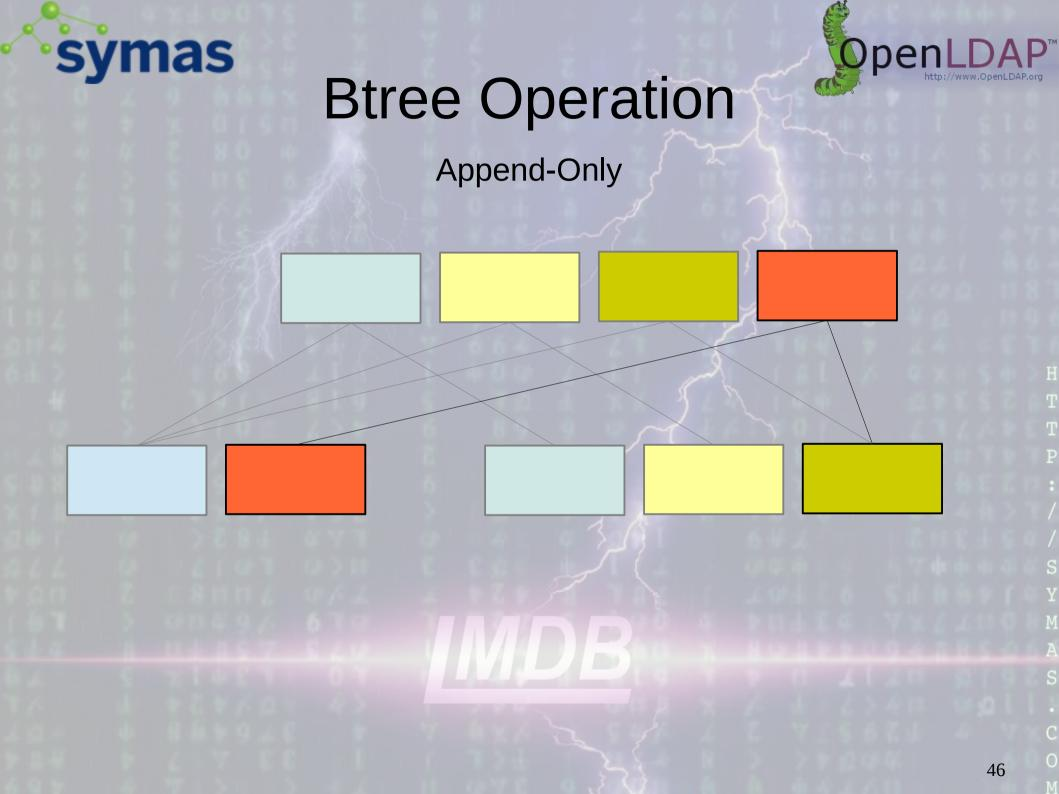


Append-Only

Further updates create additional versions











In the Append-Only tree, new pages are always appended sequentially to the DB file

- While there's significant overhead for making complete copies of modified pages, the actual I/O is linear and relatively fast
- The root node is always the last page of the file, unless there was a crash
- Any root node can be found by seeking backward from the end of the file, and checking the page's header
- Recovery from a crash is relatively easy
 - Everything from the last valid root to the beginning of the file is always pristine
 - Anything between the end of the file and the last valid root is discarded





Append-Only

Meta Page

Pgno: 0 Misc...

Root: EMPTY

MDB





Append-Only

Meta Page Data Page

Pgno: 0 Pgno: 1 Misc...

Root: EMPTY offset: 4000

1,foo

49





Append-Only

Meta Page	Data Page	Meta Page
Pgno: 0 Misc Root : EMPTY	Pgno: 1 Misc offset: 4000	Pgno: 2 Misc Root : 1
	1,foo	

50





Meta Page	Data Page	Meta Page	Data Page
Pgno: 0 Misc	Pgno: 1 Misc	Pgno: 2 Misc	Pgno: 3 Misc
Root : EMPTY	offset: 4000	Root : 1	offset: 4000
			offset: 3000
	1,foo		2,bar 1,foo





Append-Only

Meta Page	Data Page	Meta Page	Data Page	Meta Page
Pgno: 0 Misc Root : EMPTY	Pgno: 1 Misc offset: 4000		Pgno: 3 Misc offset: 4000 offset: 3000 2,bar 1,foo	Pgno: 4 Misc Root : 3

NDB





Append-Only

Meta Page	Data Page	Meta Page	Data Page	Meta Page
Pgno: 0 Misc Root : EMPTY	Pgno: 1 Misc offset: 4000		Pgno: 3 Misc offset: 4000 offset: 3000 2,bar 1,foo	Pgno: 4 Misc Root : 3

Data Page

Pgno: 5 Misc...

offset: 4000 offset: 3000

2,bar 1,blah MDB





Meta Page	Data Page	Meta Page	Data Page	Meta Page
Pgno: 0 Misc Root : EMPTY	Pgno: 1 Misc offset: 4000		Pgno: 3 Misc offset: 4000 offset: 3000 2.bar	Pgno: 4 Misc Root : 3
	1,foo		1,foo	
Data Page	Meta Page	1		
Pgno: 5 Misc	Pgno: 6 Misc			
offset: 4000 offset: 3000	Root: 5	MAR		
2,bar 1,blah		VILLE		





Meta Page	Data Page	Meta Page	Data Page	Meta Page
Pgno: 0 Misc Root : EMPTY	Pgno: 1 Misc offset: 4000		Pgno: 3 Misc offset: 4000 offset: 3000 2,bar 1,foo	Pgno: 4 Misc Root : 3
Data Page	Meta Page	Data Page	642	2024
Pgno: 5 Misc offset: 4000 offset: 3000 2,bar 1,blah	Pgno: 6 Misc Root : 5	Pgno: 7 Misc offset: 4000 offset: 3000 2,xyz 1,blah		





Meta Page	Data Page	Meta Page	Data Page	Meta Page
Pgno: 0 Misc Root : EMPTY	Pgno: 1 Misc offset: 4000		Pgno: 3 Misc offset: 4000 offset: 3000 2,bar 1,foo	Pgno: 4 Misc Root : 3
Data Page	Meta Page	Data Page	Meta Page	1 1 2 4
Pgno: 5 Misc offset: 4000 offset: 3000 2,bar 1,blah	Pgno: 6 Misc Root : 5	Pgno: 7 Misc offset: 4000 offset: 3000 2,xyz 1,blah	Pgno: 8 Misc Root : 7	1 1 7 4 4 4 4 4 4 4 4 4 4 4 4 4 4 4 4 4





Append-Only disk usage is very inefficient

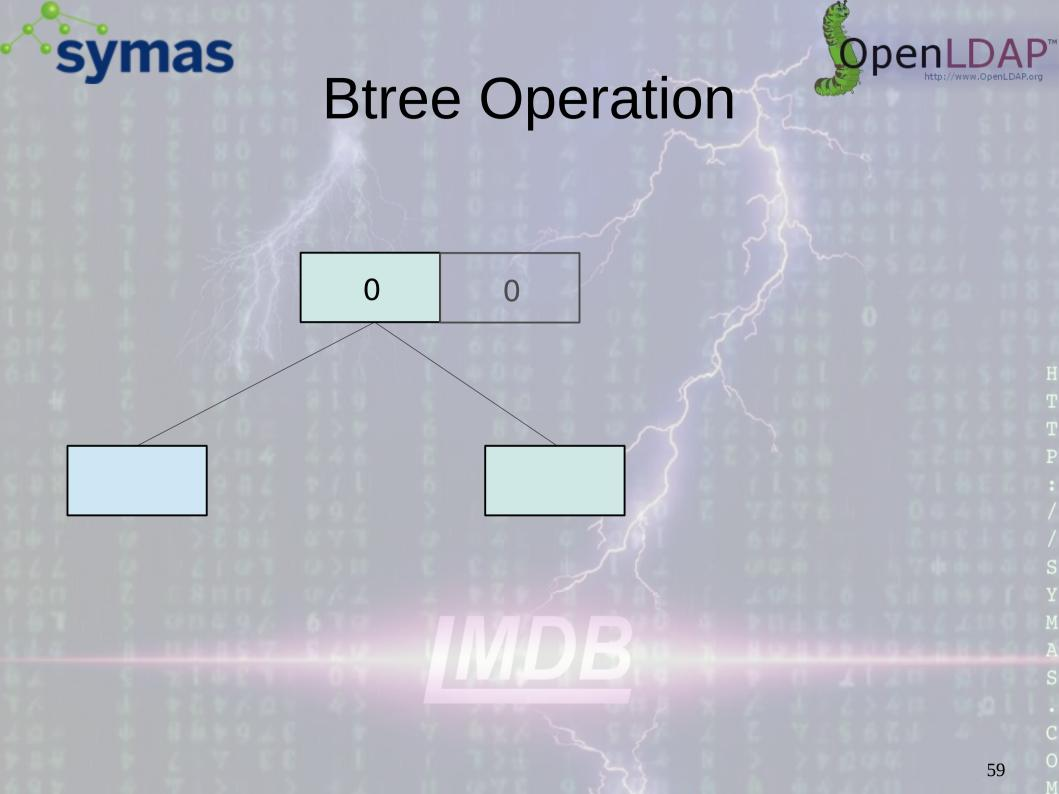
- Disk space usage grows without bound
- 99+% of the space will be occupied by old versions of the data
- The old versions are usually not interesting
- Reclaiming the old space requires a very expensive compaction phase
- New updates must be throttled until compaction completes

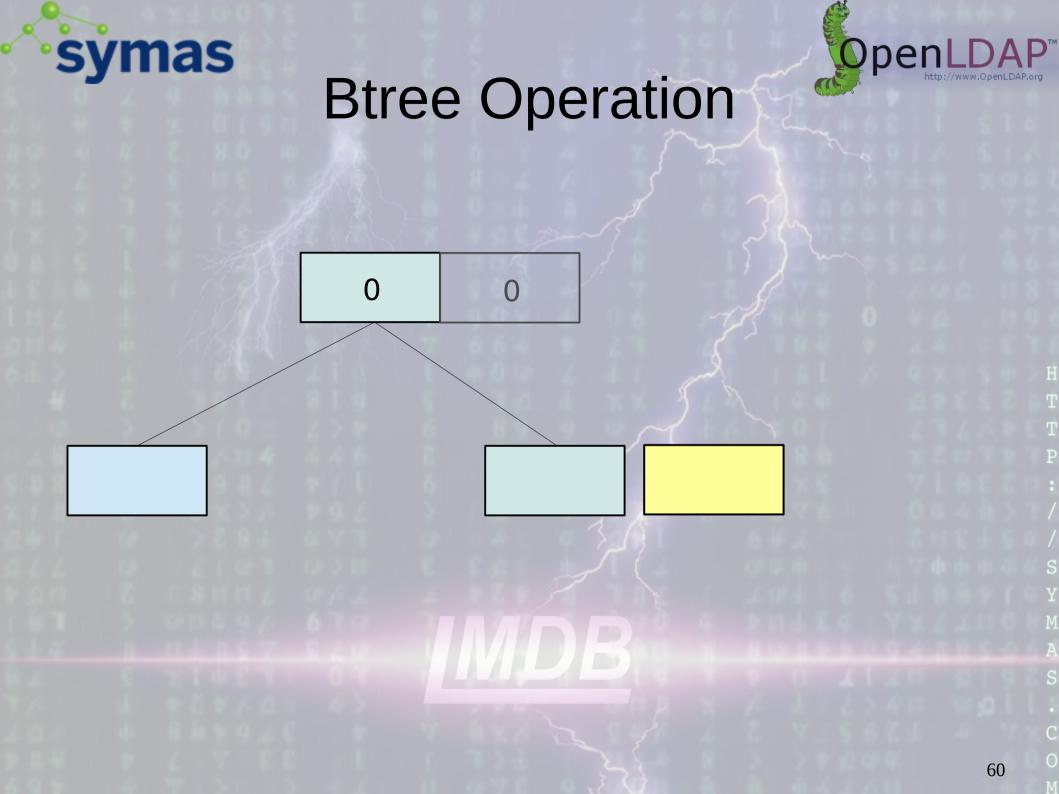


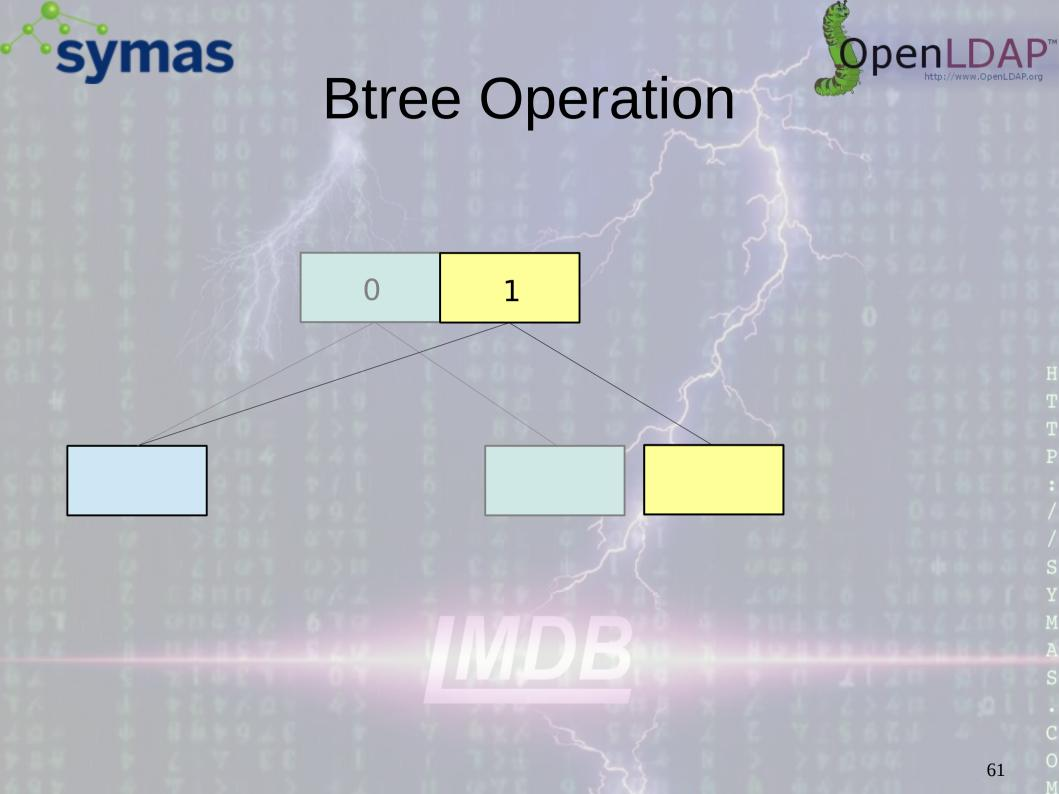


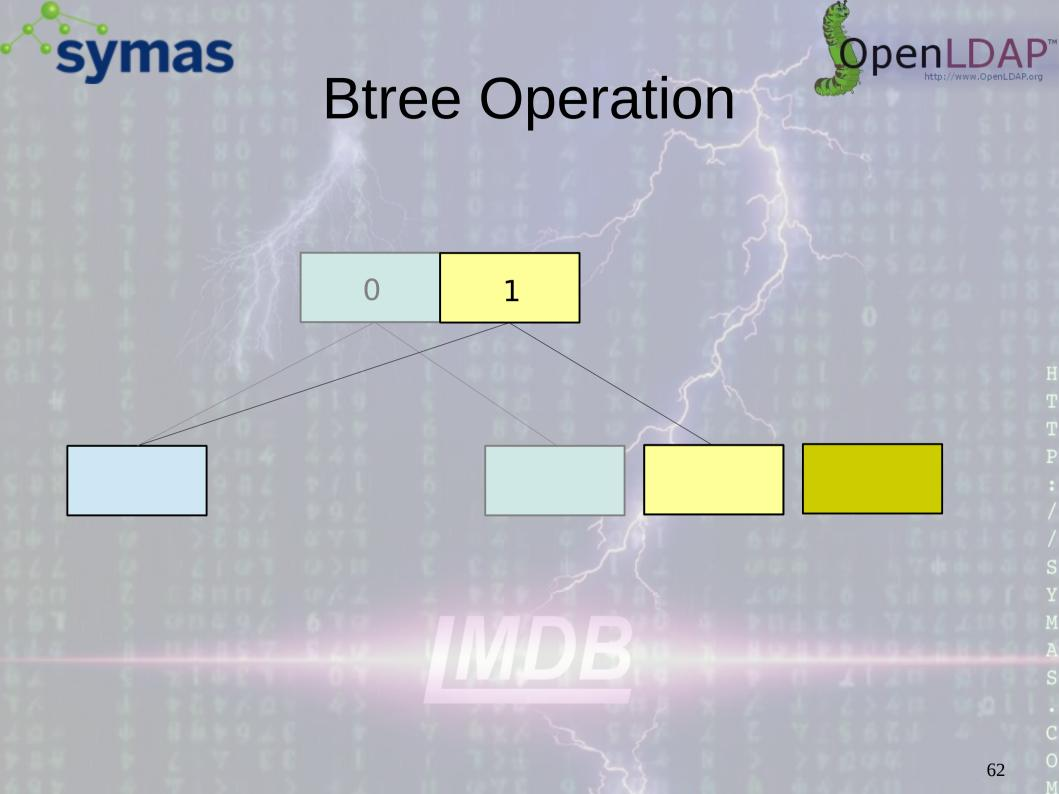
The LMDB Approach

- Still Copy-on-Write, but using two fixed root nodes
 - Page 0 and Page 1 of the file, used in double-buffer fashion
 - Even faster cold-start than Append-Only, no searching needed to find the last valid root node
 - Any app always reads both pages and uses the one with the greater Transaction ID stamp in its header
 - Consequently, only 2 outstanding versions of the DB exist, not fully "multi-version"



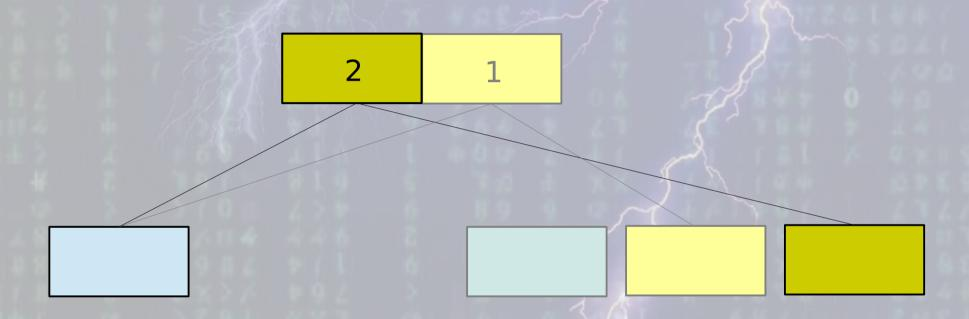




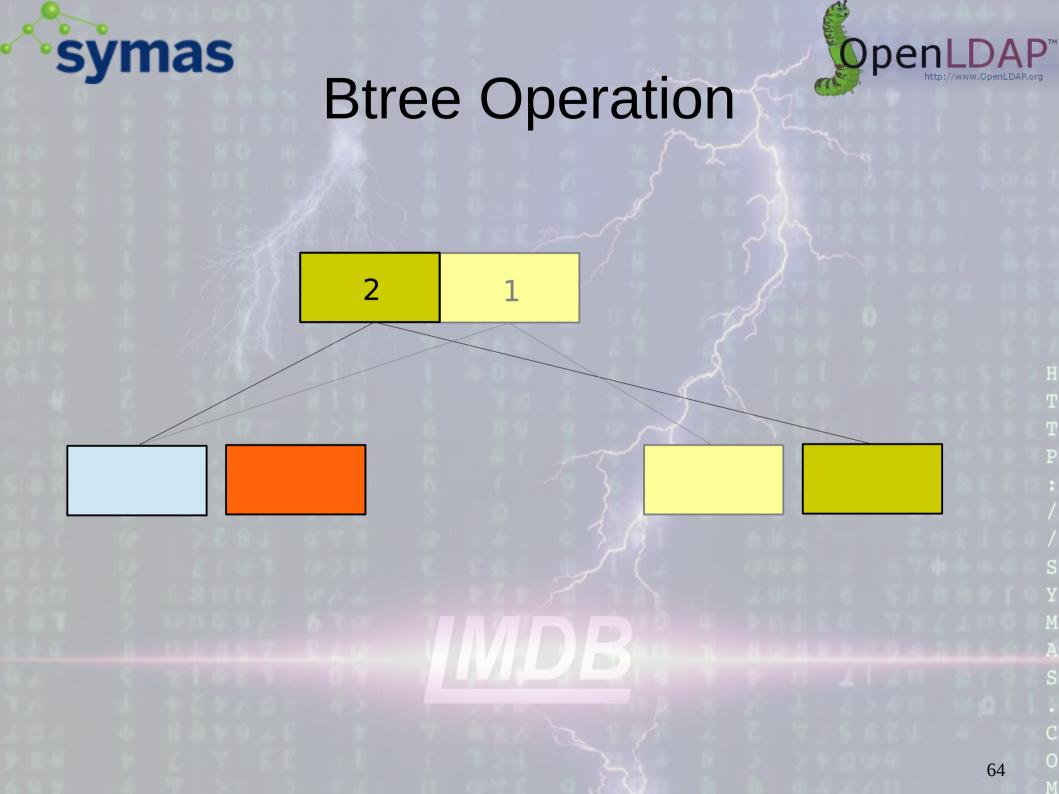






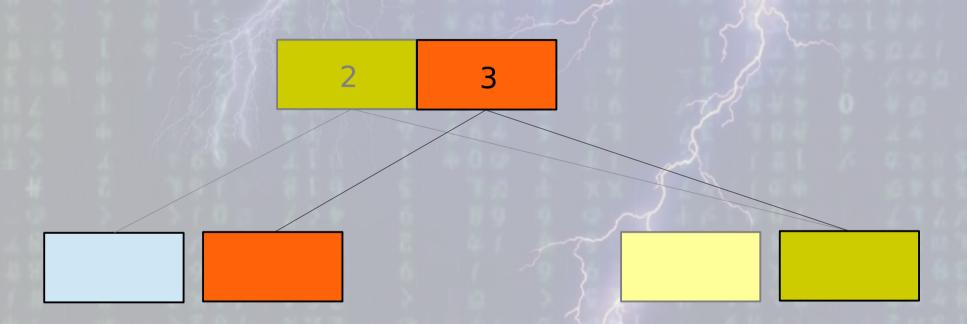


After this step the old blue page is no longer referenced by anything else in the database, so it can be reclaimed









After this step the old yellow page is no longer referenced by anything else in the database, so it can also be reclaimed

LMDB maintains two B+trees per root node

- One storing the user data, as illustrated above
- One storing lists of IDs of pages that have been freed in a given transaction
- Old, freed pages are used in preference to new pages, so the DB file size remains relatively static over time
- No compaction or garbage collection phase is ever needed

Meta Page

Meta Page

 Pgno: 0
 Pgno: 1

 Misc...
 Misc...

 TXN: 0
 TXN: 0

FRoot: EMPTY FROOt: EMPTY DRoot: EMPTY DRoot: EMPTY

Meta Page Data Page

 Pgno: 0
 Pgno: 1

 Misc...
 Misc...

 TXN: 0
 TXN: 0

FRoot: EMPTY FROOT: EMPTY

DRoot: EMPTY DRoot: EMPTY

Pgno: 2 Misc...

offset: 4000

1,foo

Meta Page Data Page Data Page

Pgno: 0 Misc... TXN: 0

FRoot: EMPTY

DRoot: EMPTY

Pgno: 1 Misc... TXN: 1

FRoot: EMPTY

DRoot: 2

Pgno: 2 Misc...

offset: 4000

1,foo

Meta Page	Meta Page	Data Page	Data Page
Pgno: 0 Misc TXN: 0 FRoot: EMPTY DRoot: EMPTY	Pgno: 1 Misc TXN: 1 FRoot: EMPTY DRoot: 2	Pgno: 2 Misc offset: 4000	Pgno: 3 Misc offset: 4000 offset: 3000 2,bar 1,foo

Meta Page	Meta Page	Data Page	Data Page	Data Page
Pgno: 0	Pgno: 1	Pgno: 2	Pgno: 3	Pgno: 4
Misc	Misc	Misc	Misc	Misc
TXN: 0	TXN: 1	offset: 4000	offset: 4000	offset: 4000
FRoot: EMPTY	FRoot: EMPTY		offset: 3000	
DRoot: EMPTY	DRoot: 2		2,bar	
		1,foo	1,foo	txn 2,page 2

Meta Page	Meta Page	Data Page	Data Page	Data Page
Pgno: 0	Pgno: 1	Pgno: 2	Pgno: 3	Pgno: 4
Misc	Misc	Misc	Misc	Misc
TXN: 2	TXN: 1	offset: 4000	offset: 4000	offset: 4000
FRoot: 4	FRoot: EMPTY		offset: 3000	
DRoot: 3	DRoot: 2		2,bar	
		1,foo	1,foo	txn 2,page 2

Meta Page	Meta Page	Data Page	Data Page	Data Page
Pgno: 0	Pgno: 1	Pgno: 2	Pgno: 3	Pgno: 4
Misc	Misc	Misc	Misc	Misc
TXN: 2	TXN: 1	offset: 4000	offset: 4000	offset: 4000
FRoot: 4	FRoot: EMPTY		offset: 3000	
DRoot: 3	DRoot: 2		2,bar	
		1,foo	1,foo	txn 2,page 2

Data Page

Pgno: 5 Misc...

offset: 4000 offset: 3000

2,bar 1,blah

Meta Page	Meta Page	Data Page	Data Page	Data Page
Pgno: 0	Pgno: 1	Pgno: 2	Pgno: 3	Pgno: 4
Misc	Misc	Misc	Misc	Misc
TXN: 2	TXN: 1	offset: 4000	offset: 4000	offset: 4000
FRoot: 4	FRoot: EMPTY		offset: 3000	
DRoot: 3	DRoot: 2		2,bar	
		1,foo	1,foo	txn 2,page 2

Data rage	Data rage
Pgno: 5	Pgno: 6
Misc	Misc
offset: 4000	offset: 4000
offset: 3000	offset: 3000
2,bar	txn 3,page 3,4
1,blah	txn 2,page 2

Data Page

Data Page

Meta Page	Meta Page	Data Page	Data Page	Data Page	
Pgno: 0	Pgno: 1	Pgno: 2	Pgno: 3	Pgno: 4	
Misc	Misc	Misc	Misc	Misc	
TXN: 2	TXN: 3	offset: 4000	offset: 4000	offset: 4000	
FRoot: 4	FRoot: 6		offset: 3000		
DRoot: 3	DRoot: 5		2,bar		
		1,foo	1,foo	txn 2,page 2	

Data rage	Data rage
Pgno: 5	Pgno: 6
Misc	Misc
offset: 4000	offset: 4000
offset: 3000	offset: 3000
2,bar	txn 3,page 3,4
1,blah	txn 2,page 2

Data Page

Data Page

Meta Page	Meta Page	Data Page	Data Page	Data Page
Pgno: 0 Misc TXN: 2 FRoot: 4 DRoot: 3	Pgno: 1 Misc TXN: 3 FRoot: 6 DRoot: 5	Pgno: 2 Misc offset: 4000 offset: 3000 2,xyz 1,blah	Pgno: 3 Misc offset: 4000 offset: 3000 2,bar 1,foo	Pgno: 4 Misc offset: 4000 txn 2,page 2

Pgno: 5
Pgno: 6
Misc...
offset: 4000
offset: 3000
2,bar
1,blah

Pgno: 6
Misc...
offset: 4000
offset: 3000
txn 3,page 3,4
txn 2,page 2

Meta Page	Meta Page	Data Page	Data Page	Data Page
Pgno: 0 Misc TXN: 2 FRoot: 4 DRoot: 3	Pgno: 1 Misc TXN: 3 FRoot: 6 DRoot: 5	Pgno: 2 Misc offset: 4000 offset: 3000 2,xyz 1,blah	Pgno: 3 Misc offset: 4000 offset: 3000 2,bar 1,foo	Pgno: 4 Misc offset: 4000 txn 2,page 2
Data Page	Data Page	Data Page	\mathcal{A}	401 7377

Pgno: 5 Pgno: 6 Pgno: 7 Misc... Misc... Misc... offset: 4000 offset: 4000 offset: 4000 offset: 3000 offset: 3000 offset: 3000 txn 3,page 3,4 txn 4,page 5,6 2.bar txn 3,page 3,4 1,blah txn 2,page 2

Meta Page	Meta Page	Data Page	Data Page	Data Page
Pgno: 0 Misc TXN: 4 FRoot: 7 DRoot: 2	Pgno: 1 Misc TXN: 3 FRoot: 6 DRoot: 5	Pgno: 2 Misc offset: 4000 offset: 3000 2,xyz 1,blah	Pgno: 3 Misc offset: 4000 offset: 3000 2,bar 1,foo	Pgno: 4 Misc offset: 4000 txn 2,page 2
Data Page	Data Page	Data Page		YOF 636
Pgno: 5 Misc offset: 4000 offset: 3000	Pgno: 6 Misc offset: 4000 offset: 3000	Pgno: 7 Misc offset: 4000 offset: 3000		

txn 3,page 3,4

Free Space Management

- Caveat: If a read transaction is open on a particular version of the DB, that version and every version after it are excluded from page reclaiming.
- Thus, long-lived read transactions should be avoided, otherwise the DB file size may grow rapidly, devolving into Append-Only behavior until the transactions are closed







- LMDB supports a single writer concurrent with many readers
 - A single mutex serializes all write transactions
 - The mutex is shared/multiprocess
- Readers run lockless and never block
 - But for page reclamation purposes, readers are tracked
- Transactions are stamped with an ID which is a monotonically increasing integer
 - The ID is only incremented for Write transactions that actually modify data
 - If a Write transaction is aborted, or committed with no changes, the same ID will be reused for the next Write transaction







- Transactions take a snapshot of the currently valid meta page at the beginning of the transaction
- No matter what write transactions follow, a read transaction's snapshot will always point to a valid version of the DB
- The snapshot is totally isolated from subsequent writes
- This provides the Consistency and Isolation in ACID semantics







- The currently valid meta page is chosen based on the greatest transaction ID in each meta page
 - The meta pages are page and CPU cache aligned
 - The transaction ID is a single machine word
 - The update of the transaction ID is atomic
 - Thus, the Atomicity semantics of transactions are guaranteed







- During Commit, the data pages are written and then synchronously flushed before the meta page is updated
 - Then the meta page is written synchronously
 - Thus, when a commit returns "success", it is guaranteed that the transaction has been written intact
 - This provides the Durability semantics
 - If the system crashes before the meta page is updated, then the data updates are irrelevant







- For tracking purposes, Readers must acquire a slot in the readers table
 - The readers table is also in a shared memory map, but separate from the main data map
 - This is a simple array recording the Process ID, Thread ID, and Transaction ID of the reader
 - The array elements are CPU cache aligned
 - The first time a thread opens a read transaction, it must acquire a mutex to reserve a slot in the table
 - The slot ID is stored in Thread Local Storage; subsequent read transactions performed by the thread need no further locks







- Write transactions use pages from the free list before allocating new disk pages
 - Pages in the free list are used in order, oldest transaction first
 - The readers table must be scanned to see if any reader is referencing an old transaction
 - The writer doesn't need to lock the reader table when performing this scan - readers never block writers
 - The only consequence of scanning with no locks is that the writer may see stale data
 - This is irrelevant, newer readers are of no concern; only the oldest readers matter





(5) Special Features

- Reserve Mode
 - Allocates space in write buffer for data of userspecified size, returns address
 - Useful for data that is generated dynamically instead of statically copied
 - Allows generated data to be written directly to DB, avoiding unnecessary memcpy





- Fixed Mapping
 - Uses a fixed address for the memory map
 - Allows complex pointer-based data structures to be stored directly with minimal serialization
 - Objects using persistent addresses can thus be read back and used directly, with no deserialization





- Sub-Databases
 - Store multiple independent named B+trees in a single LMDB environment
 - A Sub-DB is simply a key/data pair in the main DB,
 where the data item is the root node of another tree
 - Allows many related databases to be managed easily
 - Transactions may span all of the Sub-DBs
 - Used in back-mdb for the main data and all of the indices
 - Used in SQLightning for multiple tables and indices





- Sorted Duplicates
 - Allows multiple data values for a single key
 - Values are stored in sorted order, with customizable comparison functions
 - When the data values are all of a fixed size, the values are stored contiguously, with no extra headers
 - maximizes storage efficiency and performance
 - Implemented by the same code as SubDB support
 - maximum coding efficiency
 - Can be used to efficiently implement inverted indices and sets





- Atomic Hot Backup
 - The entire database can be backed up live
 - No need to stop updates while backups run
 - The backup runs at the maximum speed of the target storage medium
 - Essentially: write(outfd, map, mapsize);
 - No memcpy's in or out of user space
 - Pure DMA from the database to the backup





(6) Results

- Support for LMDB is available in scores of open source projects and all major Linux and BSD distros
- In OpenLDAP slapd
 - LMDB reads are 5-20x faster than BDB
 - Writes are 2-5x faster than BDB
 - Consumes 1/4 as much RAM as BDB
- In MemcacheDB
 - LMDB reads are 2-200x faster than BDB
 - Writes are 5-900x faster than BDB
 - Multi-thread reads are 2-8x faster than pure-memory Memcached



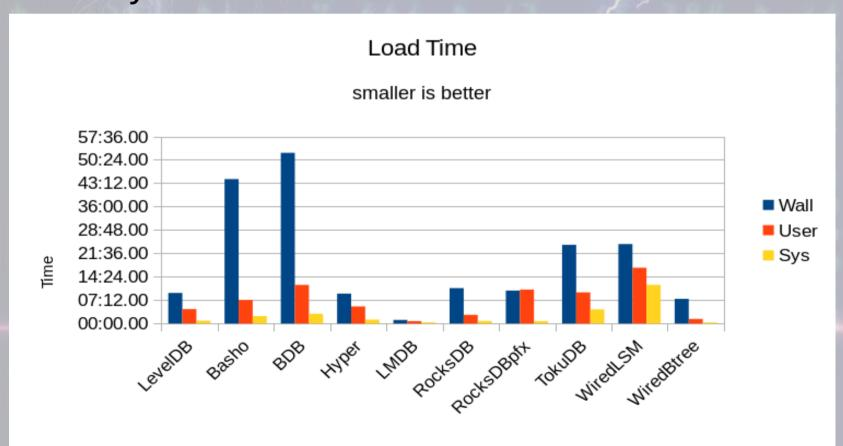


- LMDB has been tested exhaustively by multiple parties
 - Symas has tested on all major filesystems: btrfs, ext2, ext3, ext4, jfs, ntfs, reiserfs, xfs, zfs
 - ext3, ext4, jfs, reiserfs, xfs also tested with external journalling
 - Testing on physical servers, VMs, HDDs, SSDs, PCIe NVM
 - Testing crash reliability as well as performance and efficiency - LMDB is proven corruption-proof in real world conditions





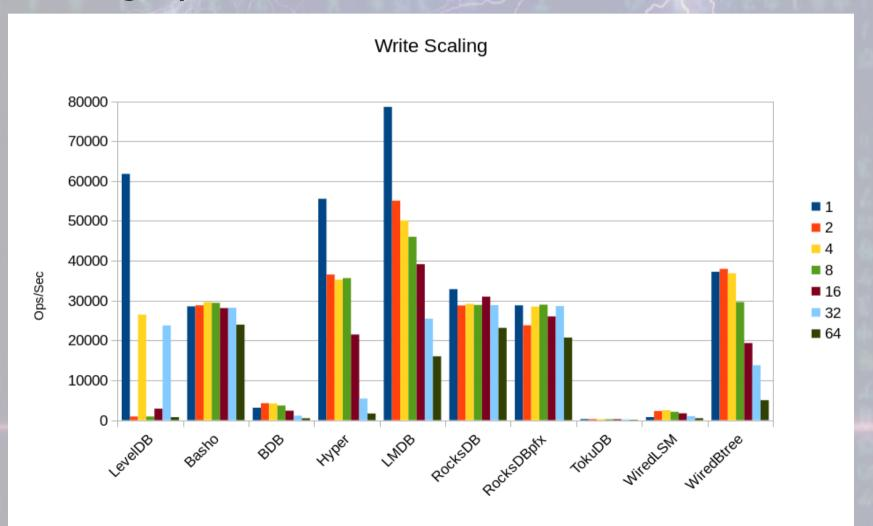
- Microbenchmarks
 - In-memory DB with 100M records, 16 byte keys,
 100 byte values







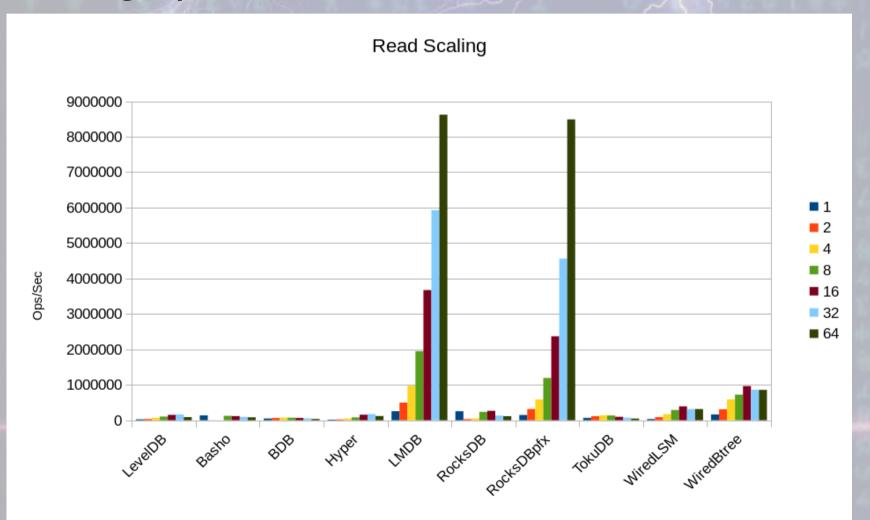
Scaling up to 64 CPUs, 64 concurrent readers







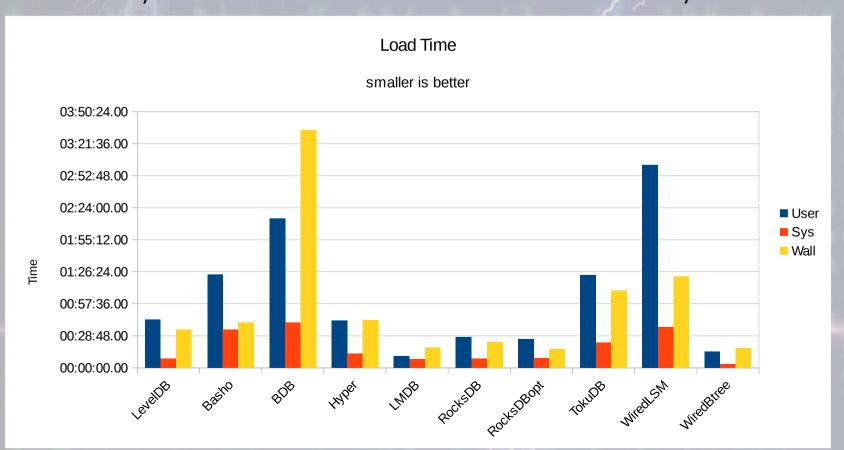
Scaling up to 64 CPUs, 64 concurrent readers







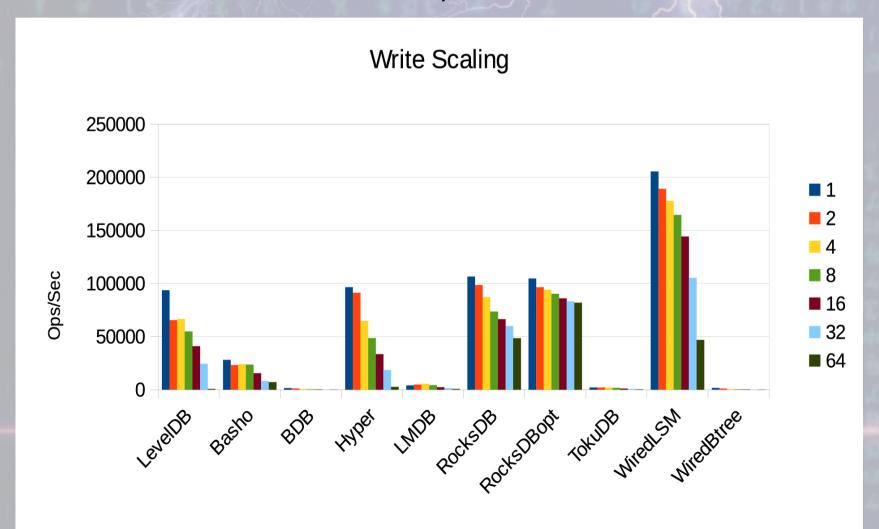
- Microbenchmarks
 - On-disk, 1.6Billion records, 16 byte keys, 96 byte values, 160GB on disk with 32GB RAM, VM







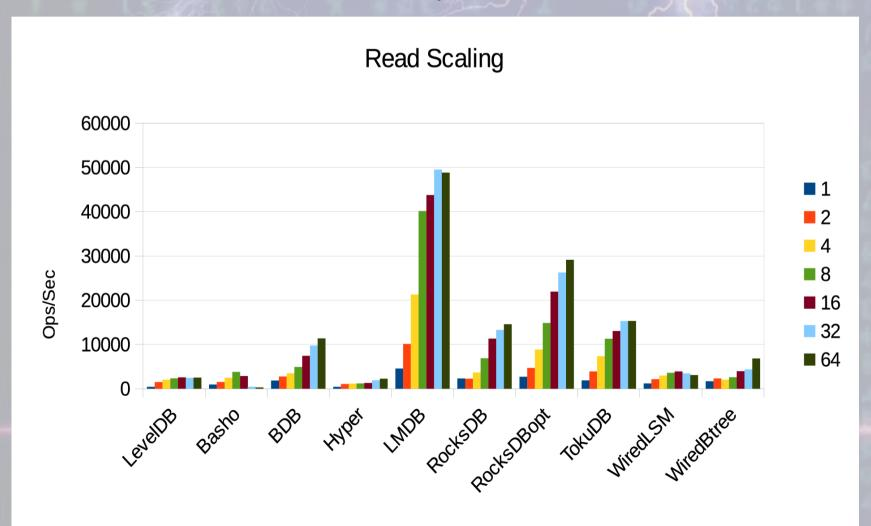
VM with 16 CPU cores, 64 concurrent readers







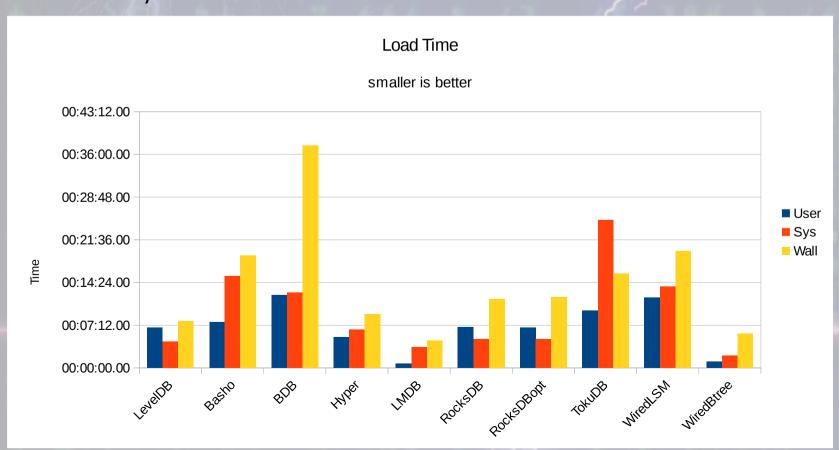
VM with 16 CPU cores, 64 concurrent readers







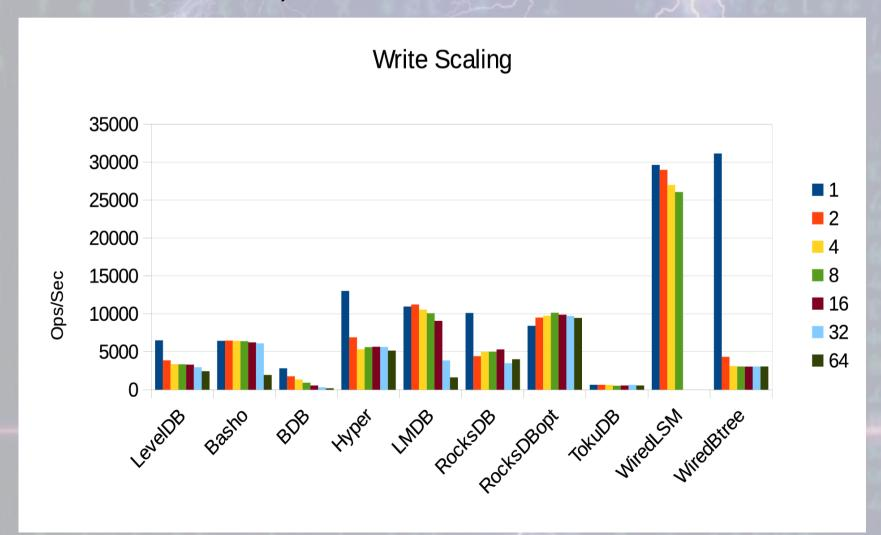
- Microbenchmark
 - On-disk, 384M records, 16 byte keys, 4000 byte values, 160GB on disk with 32GB RAM







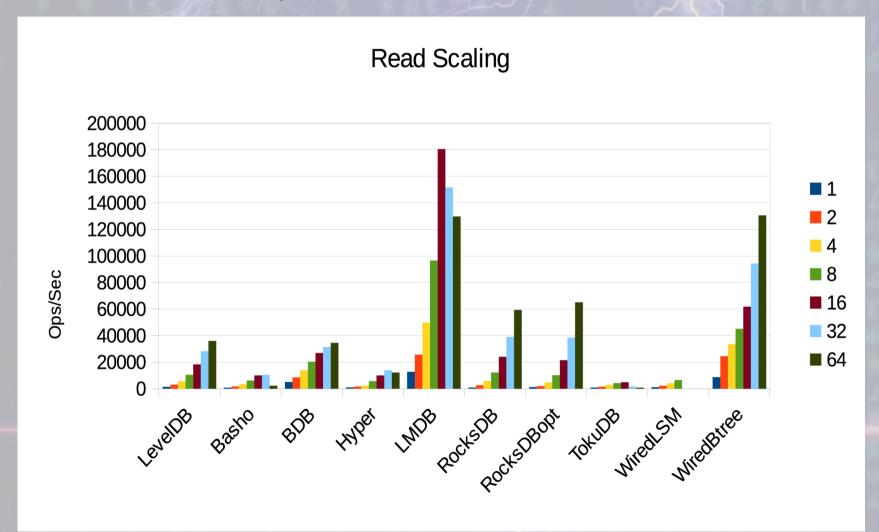
• 16 CPU cores, 64 concurrent readers







16 CPU cores, 64 concurrent readers



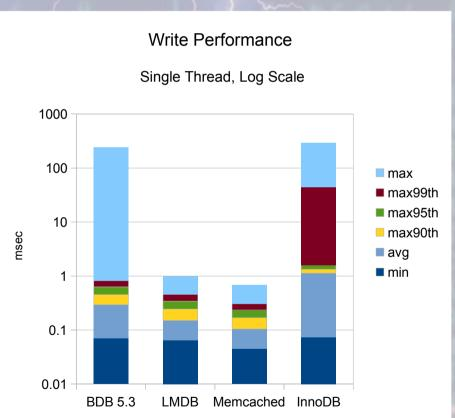






Memcached



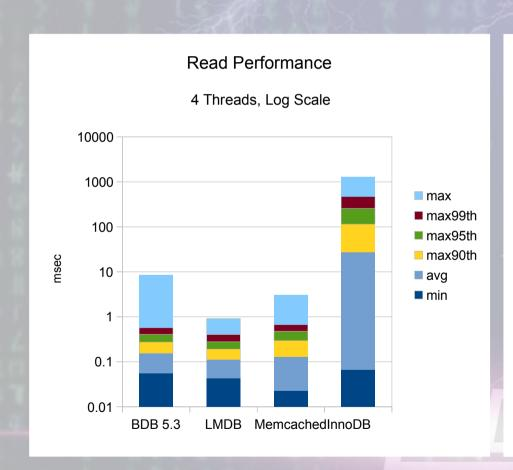


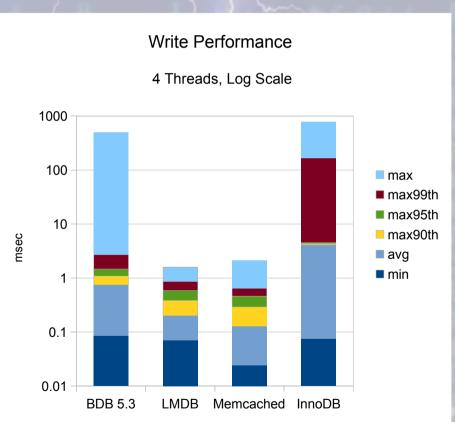






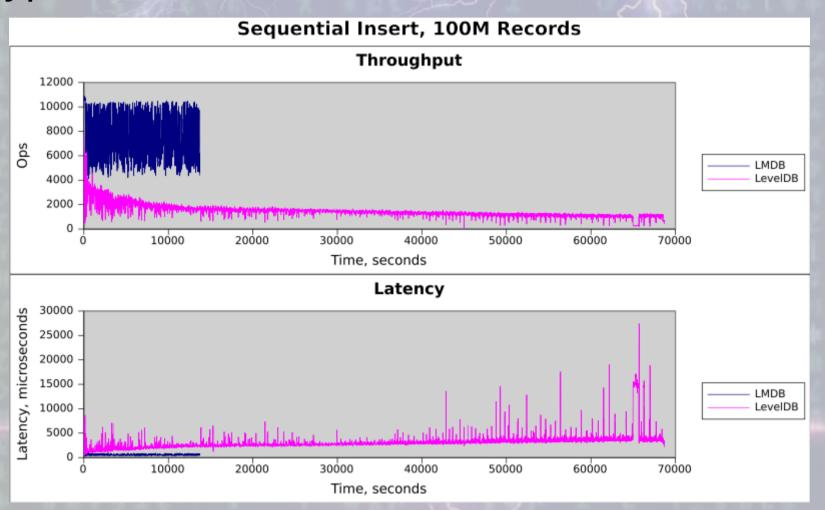
Memcached





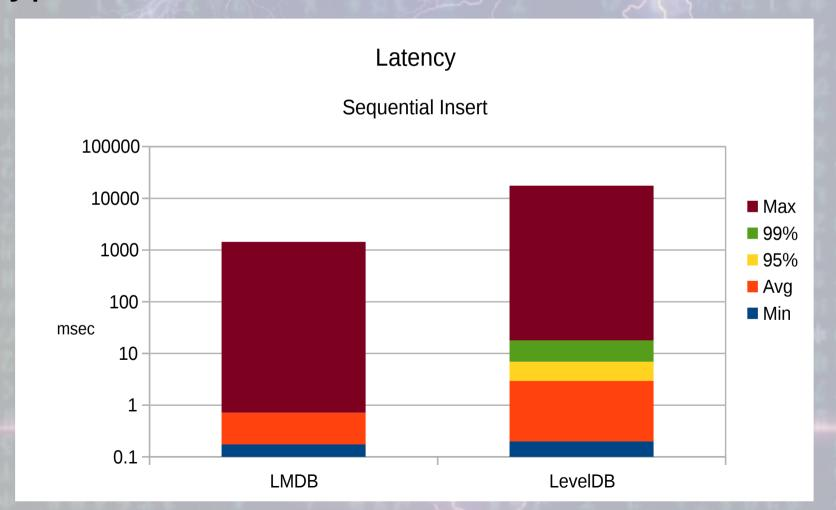






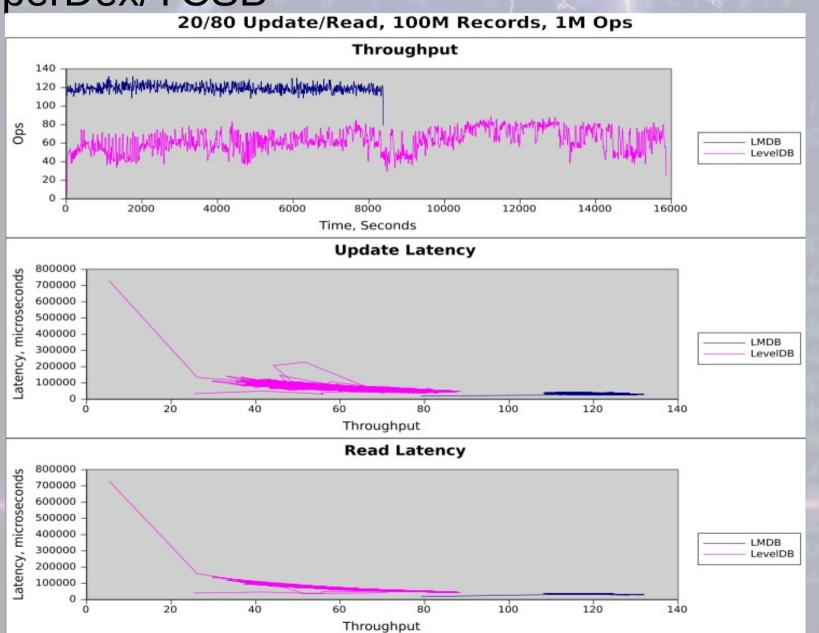






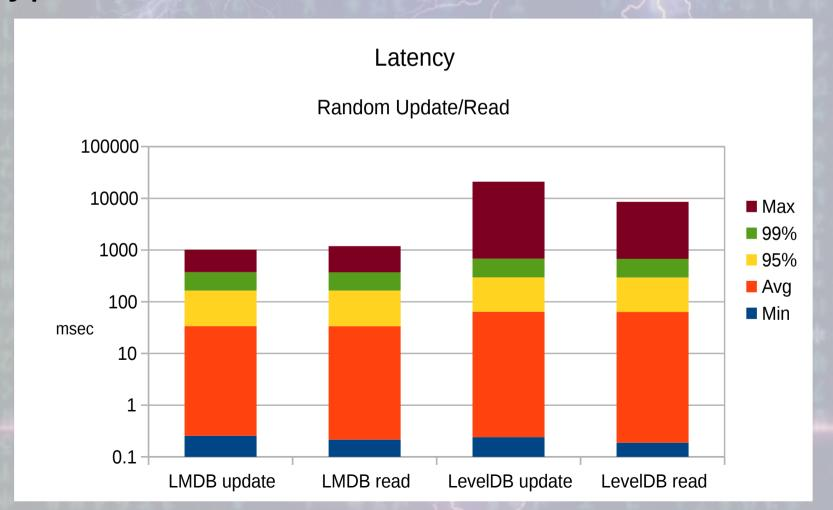
















- An Interview with Armory Technologies CEO Alan Reiner
 - JMC For more normal users, who have been frustrated with long load times. In my testing of the latest beta build, using bitcoin 0.10 and the new headers first format, I've seen you optimise the load time from 3 days, to less than 2 hours now. Well done! Can you talk us through how you did this?
 - AR. It really comes down to the new database engine (LMDB instead of LevelDB) and really hard [work] by some of our developers to reshape the architecture and the optimizations of the databases
- http://bitcoinsinireland.com/an-interview-with-armorytechnologies-ceo-alan-reiner/





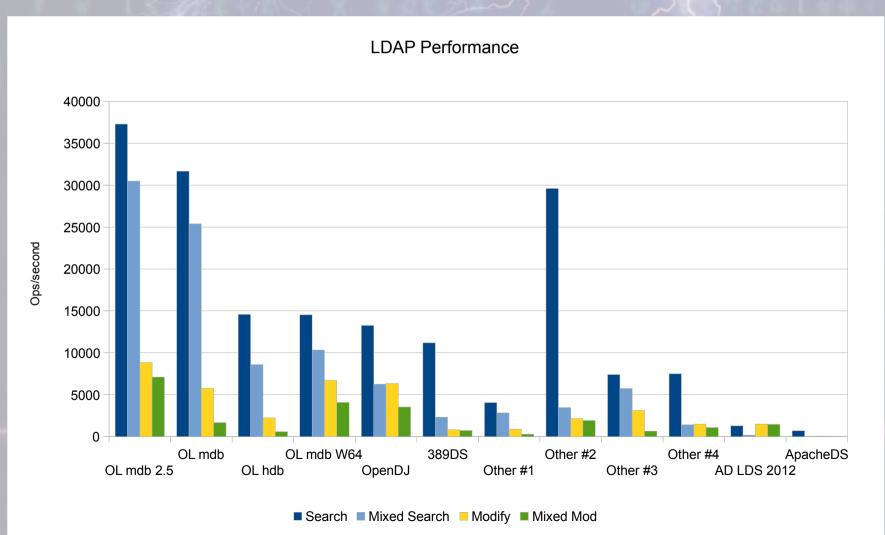
- LDAP Benchmarks compared to:
 - OpenLDAP 2.4 back-mdb and -hdb
 - OpenLDAP 2.4 back-mdb on Windows 2012 x64
 - OpenDJ 2.4.6, 389DS, ApacheDS 2.0.0-M13
 - Latest proprietary servers from CA, Microsoft, Novell, and Oracle
 - Test on a VM with 32GB RAM, 10M entries







LDAP Benchmarks







- Full benchmark reports are available on the LMDB page
 - http://www.symas.com/mdb/
- Supported builds of LMDB-based packages are available from Symas
 - http://www.symas.com/
 - OpenLDAP, Cyrus-SASL, Heimdal Kerberos





Conclusions

- The combination of memory-mapped operation with MVCC is extremely potent
 - Reduced administrative overhead
 - no periodic cleanup / maintenance required
 - no particular tuning required
 - Reduced developer overhead
 - code size and complexity drastically reduced
 - Enhanced efficiency
 - minimal CPU and I/O use
 - allows for longer battery life on mobile devices
 - allows for lower electricity/cooling costs in data centers
 - allows more work to be done with less hardware





